CD #13.0 2017 -18 Midwinter Meeting

## Treasurer's Report to Council

- Membership Information Session -

#### FY 2017 YEAR-END FINANCIAL RESULTS TO ALA COUNCIL, EXECUTIVE BOARD, MEMBERSHIP AND THE PLANNING AND BUDGET ASSEMBLY

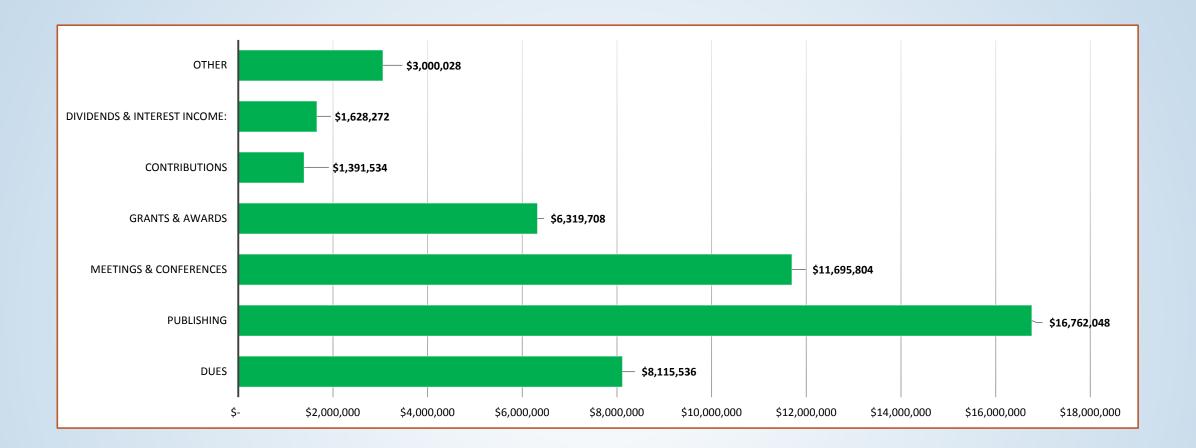
Presented by: Susan Hildreth – ALA Treasurer Saturday - February 11, 2018 Sunday – February 12, 2018 Denver, Co.

# How Did We Do?

- Total ALA -

#### FY 2017, FY 2016 AND FY 2015

	<u>2017</u>	<u>2016</u>	<u>2015</u>	\$(2,137,920) 2017		\$50,946,547 \$48,808,627
Revenues	\$ 48,808,627	\$ 51,897,784	\$ 51,679,590		\$531,835	
Expenses	<u>\$    50,946,547</u>	<u>\$ 51,365,949</u>	<u>\$ 51,364,646</u>	2016		\$51,365,949 \$51,897,784
Net Operating Revenue(Expenses)	\$( 2,137,920)	\$ 531,835	\$ 314,944	2015	\$314,944	\$51,364,646 \$51,679,590
				\$(10,000,000) \$	<ul> <li>\$10,000,000 \$20,000,000 \$30,000,000 \$40,000,000 \$5</li> <li>■ Net Operating Revenue</li> <li>■ Expenses</li> <li>■ Revenues</li> </ul>	50,000,000 \$60,000,000



3

### Where Did Our Revenue Come From?

## General Fund Summary

	<u>2017</u>	<u>2016</u>	<u>2015</u>
Revenues	\$ 27,669,658	\$ $27,\!305,\!345$	\$ $29,\!024,\!423$
Expenses	\$ 29,002,985	\$ 27,972,577	\$ 28,745,049
Net Revenue	\$ $(1,\!333,\!327)$	\$ $(667,\!232)$	\$ $279,\!374$

### General Fund Revenues

	<u>2017</u>	<u>2016</u>	<u>2015</u>
Dues	\$ 5,363,955	\$ 5,592,444	\$ 5,480,185
Publishing	\$ 11,491,870	\$ 12,167,044	\$ 12,978,793
Meetings & Conferences	\$ 7,960,980	\$ 7,047,615	\$ 7,783,575
Interest & Dividends	\$ 1,333,533	\$ 1,168,625	\$ 1,087,785
Contributions	\$ 213,089	\$ 190,020	\$ 238,228
Miscellaneous	\$ 1,306,303	\$ 1,139,597	\$ 1,455,857
Total	\$ 27,669,658	\$ 27,305,345	\$ 29,024,423

## General Fund Expenses

	<u>2017</u>	<u>2016</u>	<u>2015</u>
Payroll	\$ 15,172,577	\$ 14,323,038	\$ 13,941,468
<b>Outside Services</b>	\$ 4,342,135	\$ 4,312,669	\$ 4,109,241
Travel	\$ 1,004,247	\$ 1,073,904	\$ 970,076
Meetings & Conferences	\$ 3,830,480	\$ 3,896,371	\$ 4,044,220
Publications	\$ 2,079,003	\$ 2,261,921	\$ 2,379,129
<b>Operating &amp; Overhead</b>	\$ 2,324,084	\$ 1,744,278	\$ 2,406,458
Interunit Transfers	\$ 250,459	\$ 360,396	\$ 404,790
Total Expenses	\$ 29,002,985	\$ 27,972,577	\$ 28,255,382

### General Fund Net Revenue Sources – 2017

- and other support -

		Overhead	Total
	<b>Revenues</b>	<u>Support</u>	<u>Support</u>
Interest & Earnings	\$ 1,333,533	\$ 0	\$ 1,333,533
Membership Dues - Net	\$ 5,363,955	\$ 0	\$ 5,363,955
Publishing - Net	\$ 479,990	\$ 2,909,300	\$ 3389,290
Meetings & Conferences - Net	\$ 752,015	\$ 2,482,732	\$ 3,234,747
Other	\$ 612,489	\$ 2,080,969*	\$ 2,693,458
Total	\$ 8,814,982	\$ 7,473,001	\$ 16,014,983

### Publishing Revenues & Expenses – 2017

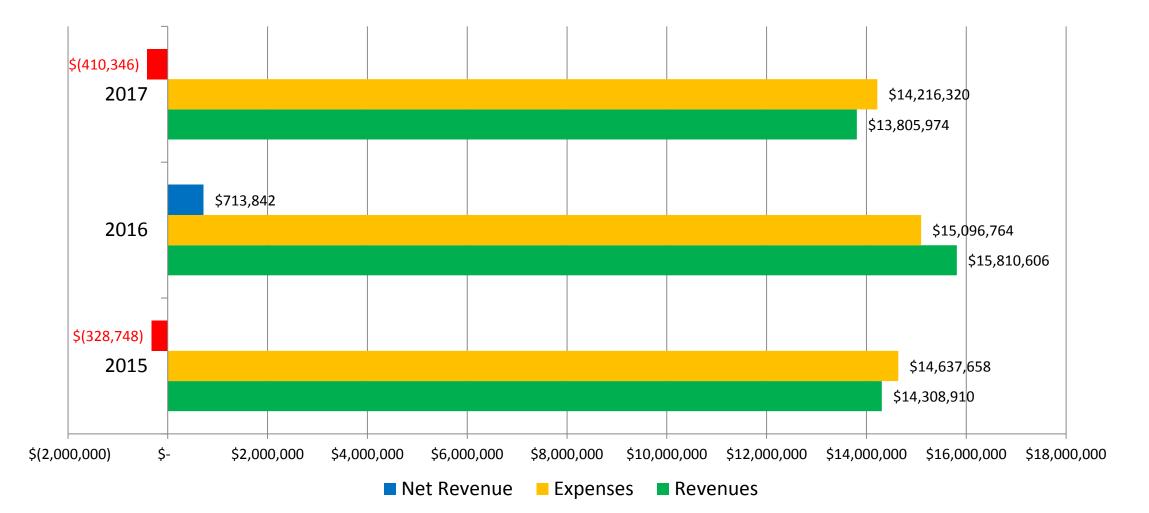
			Overhead	Net
	<b>Revenues</b>	<b>Expenses</b>	<u>Contribution</u>	<u>Revenue</u>
ALA Editions	\$ 2,646,320	\$ 3,240,649	\$ $698,\!543$	\$ (594, 329)
Booklist	\$ 4,760,677	\$ 3,792,156	\$ 1,236,819	\$ 968,521
Graphics	\$ 697,649	\$ 767,301	\$ 184,094	\$ (69, 652)
<b>Digital Resources</b>	\$ 1,188,547	\$ 1,143,957	\$ 324,087	\$ 44,590
American				
Libraries	\$ 934,513	\$ 934,513	\$ 247,038	\$ _
E-Learning	\$ 798,261	\$ 743,817	\$ 224,921	\$ _
Publishing - AED	\$ 	\$ (76,416)	\$ 0	\$ (76,416)
Total	\$ 11,025,967	\$ 10,545,977	\$ 2,909,300	\$ $272,\!714$

#### Meetings & Conferences Revenues and Expenses - 2017

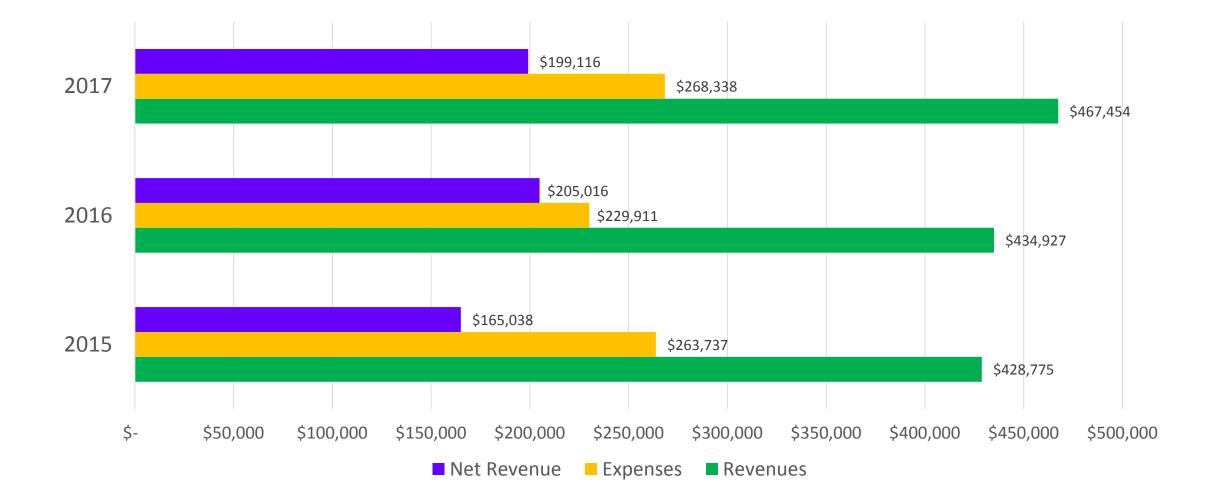
			Overhead	Net
	<u>Revenues</u>	<u>Expenses</u>	<b>Contribution</b> *	<u>Revenue</u>
Annual Conference	\$ 6,660,599	5,828,583	\$ 1,758,398	\$ 832,016
Midwinter Meeting	\$ 2,743,689	\$ 2,823,690	\$ 724,334	\$ (80,001)
Total		\$ 8,304,105	\$ 2,482,732	\$ 752,015
		. , , ,	. , , ,	

\*Overhead contributed to the General Fund

#### Division Revenues and Expenses-2017



### Roundtable Revenues and Expenses-2017



#### Total ALA Assets, Liabilities & Net Assets – 2017

	<u>2017</u>	<u>2016</u>	<u>2015</u>
Assets	\$ 72,513,440	\$ 75,727,502	\$ 77,572,339
Liabilities	<u>\$    32,622,113</u>	<u>\$ 45,343,837</u>	<u>\$ 46,034,318</u>
Net Assets	<u>\$   39,891,327</u>	<u>\$   30,383,665</u>	<u>\$ 31,538,021</u>

## Preparing for FY19 and Beyond



# Strategy to Address FY 19 and Beyond

 Leverage strong balance sheet to fund investments that will generate revenue and reduce operating expenses

- Endowment loan
- > ALA line of credit
- > Bank debt supported by value of buildings/other assets

### Strategy to Address for FY 19 and Beyond

- Consider the best use of the ALA Headquarters
  - Commission analysis of best use of building
  - > Consider how to provide most efficient and modern staff work environment
- Take advantage of all opportunities to streamline the organization and workflow
- New Business Development Committee revitalized

# Thank you for your support